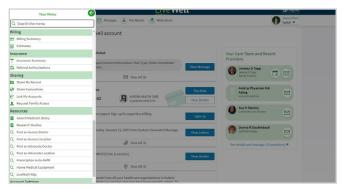
ONE Live Well EXPERIENCE EVERYWHERE—FROM APP TO LAPTOP

How to grant others access to your health information using LiveWell on your desktop computer

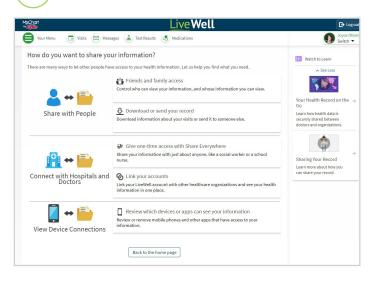
1 Log into **LiveWell.**



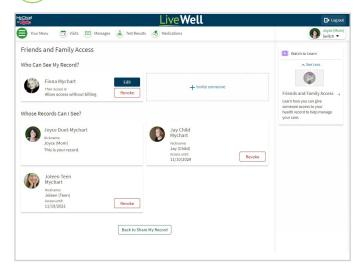
2 Select Menu and then Share My Record.



3 Select Friends and family access.



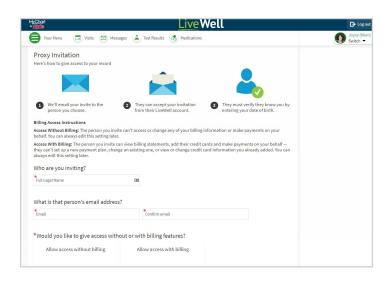
4 Select Invite Someone.



continued



Follow the instructions and fill out the required fields for the person's name, email address and billing access.





AdvocateAuroraHealth®